Passionate about Music www.BetterMusicBuilder.com DX-222 G2 MIXING AMPLIFIER



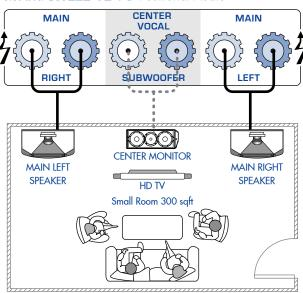
Generation 2

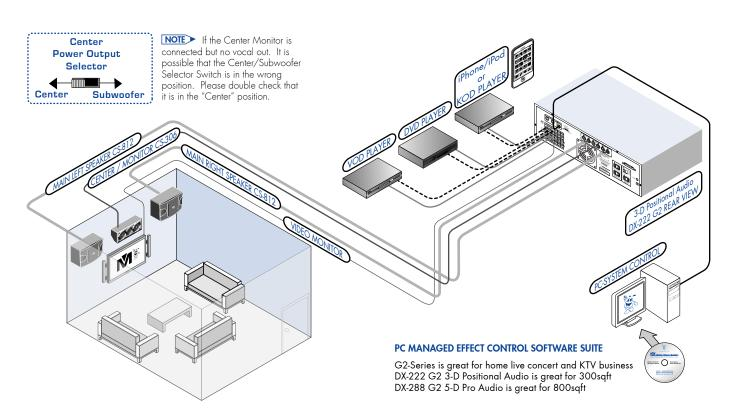
How to connect the Main Speakers of the G2-Series (DX-222 G2)

The G2-Series has two different models. The DX-222 G2 supports the 3-D Positional Audio for small room about the size of 300 sqft. While the DX-288 G2 supports the 5-D Pro Audio Technology which is great for larger room size of 800saft enterainment. In order to fully achieve the G2-Series design of integrating the concert concept into the living room and bringing the live vocal sound experience into a single unit, please refers to the detailed connection diagrams for both the Main powered speaker out and Center Monitor powered speaker out as well as their effect settings on the LCD control panel sections.

The DX-222 G2 is capable of only driving two main speakers from the powered output connectors. Working in synchronously with the Center Monitor speaker channel using the 3-D Positional Audio Technology to bring the live vocal sound experience concept into the living room.

Model: DX-222 G2 3-D Positional Audio





Passionate about Music www.BetterMusicBuilder.com DX-222 G2 MIXING AMPLIFIER



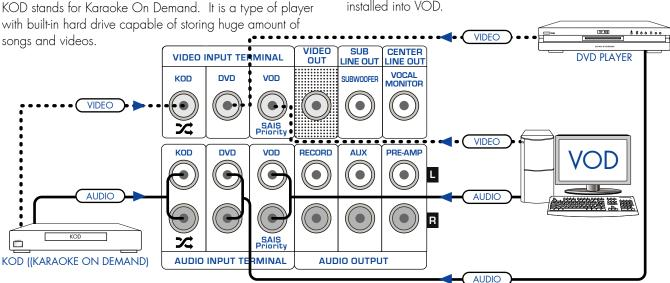
Generation 2

CONNECTING THE AUDIO/VIDEO INPUT SOURCE

Before connecting the source (i.e. DVD, KOD and VOD Karaoke), turn off the power for all machine, so it would protect electric shock and prevent damage to the equipment. To connect the AV source, the first thing to do is to connect the audio source to the amplifier input. Then, connect the video source. Please refer to the following diagram. To ensure high quality sound and video, we recommend using high quality cables and connectors.

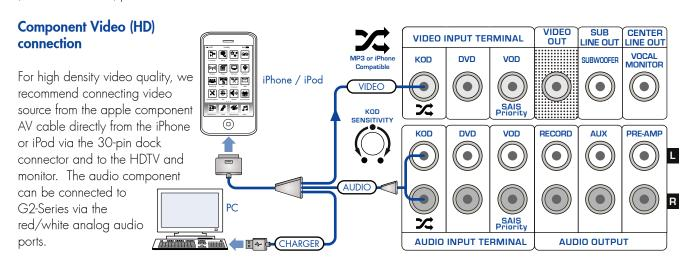
VOD - Video On Demand is an all inclusive software and hardware management tools. It is controlled by a computer which contains all the song/video data. The VOD is capable of handling all the accounting management includes food/beverage, hourly room rentals, content and distribution of songs/video on an as needed basis. This is the main workhorse of the KTV commercial business.

NOTICE All songs copy right have to been consented before installed into VOD.



How to connect the iPhone and/or iPod **Composite AV connection**

The G2-Series can connect to the Apple iPhone and iPod series composite video with stereo audio with a separate adapter (Apple Composite AV Cable - part # MB129LL, sold by Apple Inc.) via the iPhone or iPod 30-pin output dock connector. Connects the video and audio composite cable accord to the standard Yellow (video), Red (right audio channel) and White (left audio channel) ports.



APPROVALS

SL

DRAWN:

DES ENG:

CHECK